AKSIDENTET PER 10 MIJE MJETE DHE 100 MIJE BANORE SIPAS VITEVE PER PERIUDHEN 1999 - 2008

Nr.	Emertimi	Njesia e matjes	V I T E T									
			1999	2000	2001	2002	2003	2004	2005	2006	2007	2008
I	**Aksidente gjithsejt**	**Nr.**	**468**	**429**	**400**	**328**	**363**	**804**	**853**	**1018**	**1254**	**1208**
a.	Per 10 000 mjete	Nr.	31,55	23,17	18,65	13,96	13,75	29,27	29,96	31,77	35,85	31,95
b.	Per 100 000 banore	Nr	13,81	12,61	12,95	10,54	11,54	25,71	27,15	32,30	39,66	38,08
II.	**Te vrare**	**Nr.**	**274**	**280**	**297**	**250**	**264**	**315**	**307**	**277**	**384**	**303**
a.	Per 10 000 mjete	Nr.	18,47	15,12	13,85	10,64	10	11,47	10,78	8,64	10,97	8,01
b.	Per 100 000 banore	Nr.	8,09	8,23	9,62	8,03	8,39	10,07	9,77	8,79	12,14	9,55
III.	**Te plagosur**	**Nr.**	**383**	**336**	**250**	**228**	**248**	**804**	**875**	**1051**	**1344**	**1251**
a.	Per 10 000 mjete	Nr.	25,8	18,15	11,65	9,7	9,4	29,27	30,74	32,80	38,42	33,08
b.	Per 100 000 banore	Nr.	11,3	9,88	9	7,32	7,88	25,7	27,8	33,35	42,51	39,43

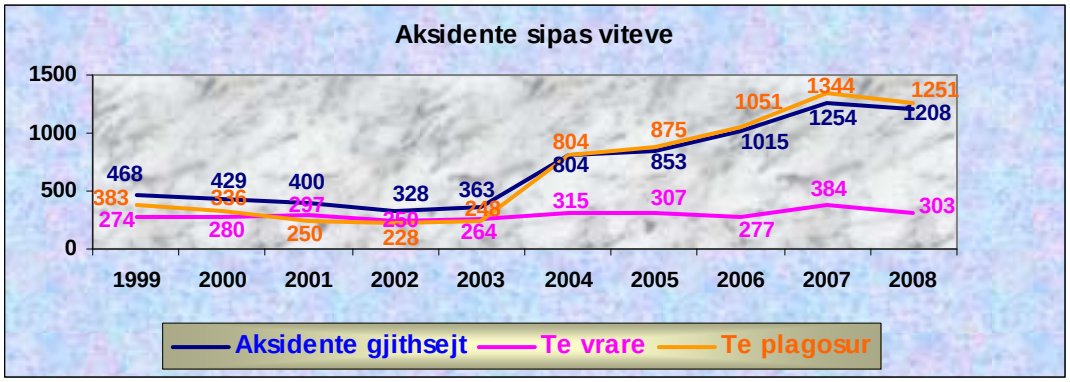
Aksidente sipas viteve
1500
1000
500
0
468
429
400
328
363
804
853
1015
1254
1208
383
336
297
250
249
804
875
1051
1344
1251
274
280
250
228
264
315
307
277
384
303
1999
2000
2001
2002
2003
2004
2005
2006
2007
2008
Aksidente gjithsejt
Te vrare
Te plagosur

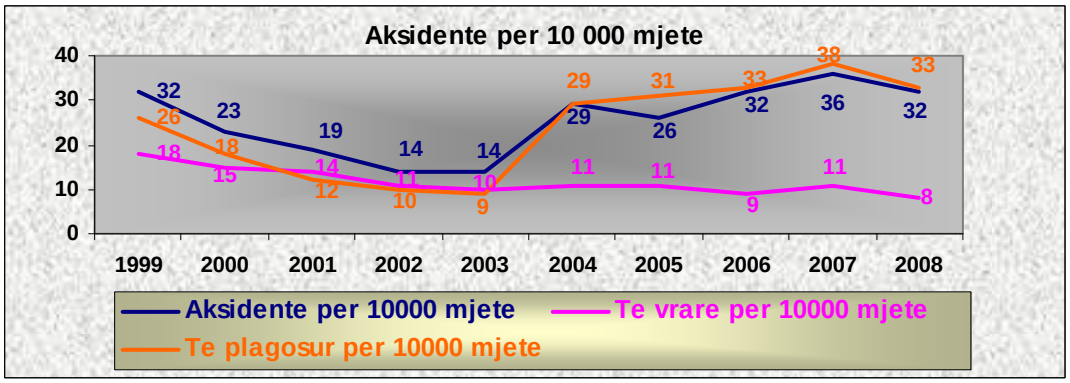
Aksidente per 10 000 mjete
40
30
20
10
0
32
23
19
14
14
29
26
32
36
32
26
18
14
11
10
29
31
33
38
33
18
15
12
10
9
11
11
9
11
8
1999
2000
2001
2002
2003
2004
2005
2006
2007
2008
Aksidente per 10000 mjete
Te vrare per 10000 mjete
Te plagosur per 10000 mjete

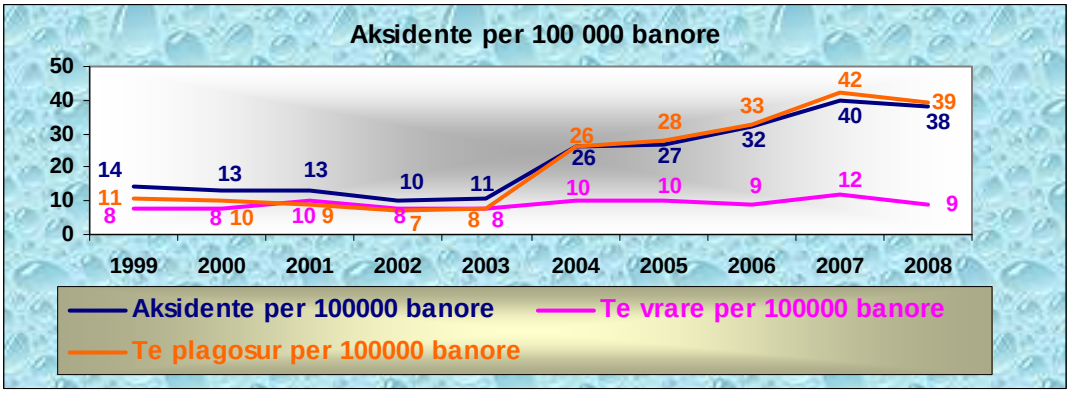
Aksidente per 100 000 banore
50
40
30
20
10
0
14
13
13
10
11
26
27
32
40
38
11
8
10
9
7
8
26
28
33
42
39
8
10
9
8
10
10
9
12
9
1999
2000
2001
2002
2003
2004
2005
2006
2007
2008
Aksidente per 100000 banore
Te vrare per 100000 banore
Te plagosur per 100000 banore

Nr.	Viti	Aksidente	Viktima	Te plagosur	Gjithsej
1	1992	574	372	449	821
2	1993	591	375	547	922
3	1994	559	421	535	956
4	1995	399	306	333	639
5	1996	381	257	258	515
6	1997	370	266	319	585
7	1998	434	308	339	647
8	1999	468	274	383	657
9	2000	429	280	336	616
10	2001	400	297	250	547
11	2002	328	250	228	478
12	2003	363	267	250	510
13	2004	804	315	804	1119
14	2005	850	308	875	1183
15	2006	1018	277	1051	1328
16	2007	1254	384	1344	1728
17	2008	1208	303	1251	1554